

Printed Wednesday, May 14, 2014 7:58:44 AM

School: Korean International School In Qingdao

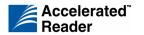
Reporting Period: 5/3/2014 - 5/9/2014 Custom

### Class: Library 1-1

		RP Qı	uizzes	% C	orrect			Points			Engaged	Book	Level	Certification
Student	Diag. Codes	Passed	Taken	Goal	Avg.	Goal	Earned	% of Goal	% Read Indep.	% Fiction	Time per Day <sup>a</sup>	ATOS Goal	BL Avg.	Working Toward
Choi, Adam		7	7	85	100.0	-	3.5	-	100	100	-	-	1.6	Rising
Jung, Jenny		5	5	85	92.0	-	3.6	-	100	100	-	_	2.8	Advanced
Kim, Alex	BD%	1	2	85	70.0◀	-	0.5	-	100	100	-	_	1.1	Independent
Kim, Noah		7	7	85	91.4	-	3.2	-	100	84	-	-	2.0	Super
Kim, Scarlet	D	1	1	85	100.0	-	0.5	-	100	100	-	_	1.5	Independent
Kim, Stella		2	2	85	100.0	-	1.0	-	100	100	-	-	1.4	Independent
Kim, Teddy	%	2	2	85	80.0◀	-	8.0	-	100	100	-	-	1.5	Independent
Kim, Youmi		2	2	85	90.0	-	0.9	-	100	100	-	-	1.7	Independent
Lee, Jimmy		4	4	85	95.0	-	1.9	-	100	100	-	-	2.3	Super
Lee, Sarah	CD%	1	2	85	50.0◀	-	0.5	-	100	100	-	-	0.6	Ready
Lee, Sunny	CD%	1	2	85	40.0◀	-	0.3	-	100	100	-	-	1.6	Ready
Lee, Thomas		16	16	85	97.5	-	7.8	-	100	74	-	-	1.7	Super
Ma, Christy	%	3	3	85	80.0◀	-	1.2	-	100	100	-	-	1.2	Ready
Park, Cindy		7	7	85	95.7	-	3.4	-	100	100	-	_	2.2	-
Park, Stanly		3	3	85	93.3	-	1.4	-	100	100	-	-	1.4	-
Park, Woody	CD%	0	2	85	40.0◀	-	0.0	-	-	-	-	-	0.0	Ready
Seo, Danny		7	7	85	97.1	-	3.4	-	100	100	-	-	1.5	Super
Summary		69	74	85	83.1				100	97	-	_	1.6	

<sup>◀</sup> Trouble value

<sup>&</sup>lt;sup>a</sup> Engaged Time per Day: An estimate of the time the student is engaged in reading practice. Displayed in minutes. It is based on a test score from STAR Reading ™ or STAR Early Literacy™ and points earned in Accelerated Reader. Score not reported unless the student tested with a STAR assessment within the current or previous year.



Printed Wednesday, May 14, 2014 7:58:44 AM

School: Korean International School In Qingdao

Reporting Period: 5/3/2014 - 5/9/2014 Custom

#### **Diagnostic Code Summary**

Number of Students	Percent of Students	Diag. Code	Code Description				
0	0	Α	No quizzes taken during period				
1	5	В	Low average percent correct (70% to 79%)				
3	17	С	Very low average percent correct (below 70%)				
5	29	D	Low points earned - less than ½ median points (½ median = 0.6 points)				
0	0	E	Low percent correct with above median points (median = 1.2 points)				
0	0	F	Very low percent correct with above median points (median = 1.2 points)				
6	35	%	Percent of quiz takers with average percent correct below 85%				
At Risk: 29.4% of students (5 out of 17) with at least one code A-F							

Number of Students	17
Total Quizzes	
Passed	69
Taken	74
Total Points	
Goal	-
Earned	33.9
% Read Independently	100%
% Fiction / Nonfiction	97% / 3%

# Accelerated<sup>™</sup> Reader

### **Diagnostic Report—Reading Practice**

Printed Wednesday, May 14, 2014 7:58:44 AM

School: Korean International School In Qingdao

Reporting Period: 5/3/2014 - 5/9/2014 Custom

### Class: Library 2-1

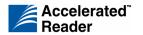
Teacher: Delaney, P.

		RP Qı	uizzes	% C	orrect			Points			Engaged	Book	Level	Certification
	Diag.							% of	% Read	%	Time	ATOS	BL	Working
Student	Codes	Passed	Taken	Goal	Avg.	Goal	Earned	Goal	Indep.	Fiction	per Day	Goal	Avg.	Toward
Ahn, Charlie		6	6	85	100.0	-	3.0	-	100	100	-	-	2.0	Super
Choi, June	Α	0	0◀	85	-	-	-	-	-	-	-	_	-	Rising
Huh, Sarah	Α	0	0◀	85	-	-	-	-	-	-	-	-	-	Super
Jeong, Lori	Α	0	0 <	85	-	-	-	-	-	-	-	-	-	Independent
Kang, Ken	Α	0	0◀	85	-	-	-	-	-	-	-	_	-	Rising
Kim, Chan	Α	0	0◀	85	-	-	-	-	-	-	-	-	-	Independent
Kwon, Mickey	Α	0	0◀	85	-	-	-	-	-	-	-	-	-	Rising
Lee, Edward	%	2	2	85	80.0◀	-	8.0	-	100	100	-	_	1.8	Rising
Lim, Iris	%	1	1	85	80.0◀	-	0.4	-	100	100	-	-	1.3	Independent
Lim, Jack	Α	0	0 <	85	-	-	-	-	-	-	-	-	-	Ready
Nam, Ella	Α	0	0◀	85	-	-	-	-	-	-	-	_	-	Super
Seo, Tony	Α	0	0◀	85	-	-	-	-	-	-	-	-	-	Independent
Shin, Ava	C%	1	2	85	65.0◀	-	0.5	-	100	100	-	-	2.3	Rising
Summary		10	11	85	81.3				100	100	-	-	1.9	

#### **Diagnostic Code Summary**

Number of Students	Percent of Students	Diag. Code	Code Description
9	69	Α	No quizzes taken during period
0	0	В	Low average percent correct (70% to 79%)
1	7	С	Very low average percent correct (below 70%)
0	0	D	Low points earned - less than ½ median points (½ median = 0.3 points)
0	0	E	Low percent correct with above median points (median = 0.7 points)
0	0	F	Very low percent correct with above median points (median = 0.7 points)
3	23	%	Percent of quiz takers with average percent correct below 85%
At Risk: 76.99	% of students	(10 out c	f 13) with at least one code A-F

Number of Students	13
Total Quizzes	
Passed	10
Taken	11
Total Points	
Goal	-
Earned	4.7
% Read Independently	100%
% Fiction / Nonfiction	100% / 0%



Printed Wednesday, May 14, 2014 7:58:44 AM

School: Korean International School In Qingdao

Reporting Period: 5/3/2014 - 5/9/2014 Custom

### Class: Library 3-1

Teacher: Delaney, P.

		RP Q	uizzes	% C	orrect			Points			Engaged	Book	Level	Certification
	Diag.							% of	% Read	%	Time	ATOS	BL	Working
Student	Codes	Passed	Taken	Goal	Avg.	Goal	Earned	Goal	Indep.	Fiction	per Day	Goal	Avg.	Toward
Baek, Barak	CD%	0	1	85	20.0◀	-	0.0	-	-	-	-	-	0.0	Rising
Choi, Oscar		5	5	85	88.0	_	2.2	-	100	100	-	_	1.9	Rising
Em, Jason	E%	3	5	85	<b>72.0</b> ◀	-	1.4 <	-	100	100	-	_	1.8	-
Hwun, Sarah	CD%	1	2	85	50.0◀	-	0.3	-	100	100	-	-	2.3	Ready
Kang, Andrew	CD%	0	1	85	50.0◀	-	0.0	-	-	-	-	_	0.0	Ready
Kim, Sam	F%	2	3	85	66.7◀	-	0.9	-	100	100	-	_	3.7	Independent
Lee, Esther		2	2	85	85.0	-	0.9	-	100	100	-	-	2.4	Independent
Lee, Michelle		1	1	85	100.0	_	0.5	-	100	100	-	_	1.9	Independent
Lee, Sharon		5	5	85	94.0	-	2.4	-	100	83	-	_	2.8	Super
Seo, Ryan		2	2	85	90.0	-	1.3	-	100	38	-	-	3.4	Star
Suh, Wendy	CD%	0	1	85	50.0◀	-	0.0	-	-	-	-	_	0.0	Independent
You, Albert	CD%	0	1	85	20.0◀	-	0.0	-	-	-	-	-	0.0	Super
Summary		21	29	85	65.5				100	90	-	-	2.5	

#### **Diagnostic Code Summary**

Number of Students	Percent of Students	Diag. Code	Code Description
0	0	Α	No quizzes taken during period
0	0	В	Low average percent correct (70% to 79%)
5	41	С	Very low average percent correct (below 70%)
5	41	D	Low points earned - less than ½ median points (½ median = 0.4 points)
1	8	E	Low percent correct with above median points (median = 0.7 points)
1	8	F	Very low percent correct with above median points (median = 0.7 points)
7	58	%	Percent of quiz takers with average percent correct below 85%
At Risk: 58.39	% of students	7 out of	12) with at least one code A-F

Number of Students	12
Total Quizzes	
Passed	21
Taken	29
Total Points	
Goal	-
Earned	9.9
% Read Independently	100%
% Fiction / Nonfiction	90% / 10%

#### Accelerated<sup>™</sup> Reader

# **Diagnostic Report—Reading Practice**


Printed Wednesday, May 14, 2014 7:58:44 AM

School: Korean International School In Qingdao

Reporting Period: 5/3/2014 - 5/9/2014 Custom

### Class: Library 4-1

		RP Q	uizzes	% C	orrect			Points			Engaged	Book I	_evel	Certification
Student	Diag. Codes	Passed	Taken	Goal	Avg.	Goal	Earned	% of Goal	% Read Indep.	% Fiction	Time per Day	ATOS Goal	BL Avg.	Working Toward
Delaney, Patrick	Α	0	0 <	85	-	-	-	_	-	-	-	_		Classic
Huh, Sylvia	CD%	0	2	85	30.0◀	_	0.0	_	-	-	-	_	0.0	Advanced
Ji, Ryan	D%	1	1	85	80.0◀	_	0.4	_	100	100	-	_	2.7	Super
Kang, Smith	%	8	9	85	82.2	-	4.5	-	100	100	-	_	3.4	Rising
Kim, Andrew	CD%	1	2	85	65.0◀	_	0.5	_	100	100	-	_	2.2	Independent
Kim, Andrew L		3	3	85	90.0	-	2.7	_	100	100	-	-	3.3	Super
Lee, Chenny		3	3	85	100.0	-	3.5	-	100	100	-	-	3.8	Star
Lee, Gloria	CD%	2	3	85	66.7◀	_	0.8	_	100	100	-	_	2.5	Advanced
Lee, Jenny		2	2	85	90.0	-	2.7	-	100	100	-	_	3.3	Star
Na, Paulo	CD%	1	3	85	60.0◀	-	0.5	-	100	100	-	-	2.5	Advanced
Nam, Claire	Α	0	0 <	85	-	-	-	-	-	-	-	_	-	Classic
Park, Andy	CD%	0	3	85	43.3	-	0.0	-	-	-	-	-	0.0	-
Shin, Martin	CD%	0	2	85	45.0◀	-	0.0	-	-	-	-	-	0.0	Ready
Yi, Louis		2	2	85	95.0	-	4.1	-	100	100	-	_	3.2	Star
Yoo, Linda		4	4	85	92.5	-	3.3	-	100	100	-	_	3.8	Super
Yoon, Lina		4	4	85	90.0	-	5.6	-	100	100	-	-	4.6	Advanced
Summary		31	43	85	73.6				100	100	-	-	3.2	



Printed Wednesday, May 14, 2014 7:58:44 AM

School: Korean International School In Qingdao

Reporting Period: 5/3/2014 - 5/9/2014 Custom

#### **Diagnostic Code Summary**

Number of Students	Percent of Students	Diag. Code	Code Description
2	13	Α	No quizzes taken during period
0	0	В	Low average percent correct (70% to 79%)
6	37	С	Very low average percent correct (below 70%)
7	43	D	Low points earned - less than ½ median points (½ median = 0.9 points)
0	0	E	Low percent correct with above median points (median = 1.8 points)
0	0	F	Very low percent correct with above median points (median = 1.8 points)
8	50	%	Percent of quiz takers with average percent correct below 85%
At Risk: 56.39	% of students	9 out of	16) with at least one code A-F

- 10.00 · 0.11111111111111111111111111111	
Number of Students	16
Total Quizzes	
Passed	31
Taken	43
Total Points	
Goal	-
Earned	28.6
% Read Independently	100%
% Fiction / Nonfiction	100% / 0%

# Accelerated<sup>™</sup> Reader

# **Diagnostic Report—Reading Practice**


Printed Wednesday, May 14, 2014 7:58:44 AM

School: Korean International School In Qingdao

Reporting Period: 5/3/2014 - 5/9/2014 Custom

### Class: Library 5-1

		RP Qu	uizzes	% C	orrect			Points			Engaged	Book	_evel	Certification
Student	Diag. Codes	Passed	Taken	Goal	Avg.	Goal	Earned	% of Goal	% Read Indep.	% Fiction	Time per Day	ATOS Goal	BL Avg.	Working Toward
Baek, Suzie	CD%	1	5	85	42.0◀	-	0.3	-	100	100	-	_	3.2	Super
Eom, Dave	CD%	0	1	85	30.0◀	-	0.0	-	-	-	-	_	0.0	Star
Kim, Alex	CD%	0	2	85	50.0◀	-	0.0	-	-	-	-	_	0.0	Rising
Kim, Alice		2	2	85	85.0	-	1.7	-	100	100	-	-	3.6	Advanced
Kim, Andy		2	2	85	100.0	-	1.0	-	100	100	-	_	2.3	Rising
Kim, Claire		1	1	85	90.0	-	0.9	-	100	100	-	_	4.5	Advanced
Kim, Claire S	%	2	2	85	80.0◀	-	1.6	-	100	100	-	-	3.5	Advanced
Kim, Eden		2	2	85	100.0	-	1.0	-	100	50	-	_	2.1	Independent
Kim, Grace	E%	2	2	85	70.0◀	-	1.4 <	-	100	100	-	_	3.4	Rising
Lee, Clara	C%	1	2	85	35.0◀	-	0.6	-	100	100	-	-	3.1	Advanced
Lim, Philip	CD%	0	1	85	50.0◀	-	0.0	-	-	-	-	_	0.0	Advanced
Lim, Tony		2	2	85	95.0	-	1.0	-	100	100	-	-	2.8	Star
Park, Christine		6	6	85	86.7	-	4.3	-	100	100	-	-	3.0	Advanced
Seo, Brian	C%	1	3	85	40.0◀	-	0.5	-	100	100	-	_	2.2	Advanced
Yu, Harry		2	2	85	85.0	-	3.4	-	100	100	-	_	4.0	Star
Zheng, Jacky		2	2	85	100.0	-	21.0	-	100	100	-	-	4.3	Classic
Summary		26	37	85	71.2				100	96	-	-	3.2	



Printed Wednesday, May 14, 2014 7:58:44 AM

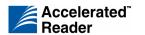
School: Korean International School In Qingdao

Reporting Period: 5/3/2014 - 5/9/2014 Custom

#### **Diagnostic Code Summary**

Number of Students	Percent of Students	Diag. Code	Code Description
0	0	Α	No quizzes taken during period
0	0	В	Low average percent correct (70% to 79%)
6	37	С	Very low average percent correct (below 70%)
4	25	D	Low points earned - less than ½ median points (½ median = 0.5 points)
1	6	E	Low percent correct with above median points (median = 1.0 points)
0	0	F	Very low percent correct with above median points (median = 1.0 points)
8	50	%	Percent of quiz takers with average percent correct below 85%
At Risk: 43.89	% of students	7 out of	16) with at least one code A-F

Number of Students	16
Total Quizzes	
Passed	26
Taken	37
Total Points	
Goal	-
Earned	38.7
% Read Independently	100%
% Fiction / Nonfiction	96% / 4%




Printed Wednesday, May 14, 2014 7:58:44 AM

School: Korean International School In Qingdao

Reporting Period: 5/3/2014 - 5/9/2014 Custom

### Class: Library 6-1

		RP Q	uizzes	% C	orrect			Points			Engaged	Book I	_evel	Certification
Student	Diag. Codes	Passed	Taken	Goal	Avg.	Goal	Earned	% of Goal	% Read Indep.	% Fiction	Time per Day	ATOS Goal	BL Avg.	Working Toward
Cho, John	Α	0	0 <	85	-	-	-	-	-	-	-	-	-	Independent
Choi, Lucy	C%	1	2	85	40.0◀	-	0.3	-	100	100	-	_	2.4	Ready
Kang, James	C%	1	2	85	40.0◀	-	0.4	-	100	0	-	_	5.4	Advanced
Kang, Tiger	Α	0	0 <	85	-	-	-	-	-	-	-	-	-	Independent
Kim, Cherry	CD%	0	1	85	50.0◀	-	0.0	-	-	-	-	_	0.0	Rising
Kim, Cindy	CD%	0	1	85	40.0◀	-	0.0	-	-	-	-	-	0.0	Rising
Kim, Ellie	Α	0	0 <	85	-	-	-	-	-	-	-	-	-	Advanced
Koh, Michelle	Α	0	0◀	85	-	-	-	-	-	-	-	_	-	Ready
Lee, Alice	%	1	1	85	80.0◀	-	0.4	-	100	100	-	_	2.7	Rising
Lee, Edward	C%	1	1	85	60.0◀	-	0.3	-	100	100	-	-	2.0	Ready
Lee, Eileen	F%	1	1	85	60.0◀	-	2.4	-	100	100	-	-	5.0	Star
Lee, Pam	%	1	1	85	80.0◀	-	0.4	-	100	100	-	-	2.7	Rising
Lee, Ted		1	1	85	100.0	-	1.0	-	100	100	-	-	4.6	Advanced
Lee, Tim	CD%	0	1	85	55.0◀	-	0.0	-	-	-	-	_	0.0	Star
Moon, Gina	Α	0	0◀	85	-	-	-	-	-	-	-	_	-	Ready
Park, David		1	1	85	100.0	-	2.0	-	100	100	-	-	3.6	Star
Park, Tommy	CD%	0	1	85	50.0◀	-	0.0	_	-	-	-	_	0.0	Rising
Suh, Billy		1	1	85	90.0	-	16.2	-	100	100	-	_	6.7	Advanced
Yun, Sara	CD%	0	1	85	50.0◀	-	0.0	-	-	-	-	-	0.0	Rising
Summary		9	16	85	63.9				100	89	-	_	3.9	



Printed Wednesday, May 14, 2014 7:58:44 AM


School: Korean International School In Qingdao

Reporting Period: 5/3/2014 - 5/9/2014 Custom

#### **Diagnostic Code Summary**

Number of Students	Percent of Students	Diag. Code	Code Description			
5	26	Α	No quizzes taken during period			
0	0	В	Low average percent correct (70% to 79%)			
8	42	С	Very low average percent correct (below 70%)			
5	26	D	Low points earned - less than ½ median points (½ median = 0.2 points)			
0	0	E	Low percent correct with above median points (median = 0.4 points)			
1	5	F	Very low percent correct with above median points (median = 0.4 points)			
11	57	%	Percent of quiz takers with average percent correct below 85%			
At Risk: 73.7% of students (14 out of 19) with at least one code A-F						

_	
Number of Students	19
Total Quizzes	
Passed	9
Taken	16
Total Points	
Goal	-
Earned	23.4
% Read Independently	100%
% Fiction / Nonfiction	89% / 11%



Printed Wednesday, May 14, 2014 7:58:44 AM

School: Korean International School In Qingdao

Reporting Period: 5/3/2014 - 5/9/2014 Custom

#### **Report Summary**

	RP Quizzes		RP Quizzes % Correct			Points					Book Level	
							% of	% Read	%	Time per	ATO	OS BL
	Passed	Taken	Goal	Average	Goal	Earned	Goal	Indep.	Fiction	Day	Goal	Avg.
Summary	166	210	85	72.5				100	96	-	-	2.7

#### **Diagnostic Code Summary**

Number of Students	Percent of Students	Diag. Code	Code Description	
16	17	Α	No quizzes taken during period	
1	1	В	Low average percent correct (70% to 79%)	
29	31	С	Very low average percent correct (below 70%)	
26	27	D	Low points earned - less than ½ median points	
2	2	E	Low percent correct with above median points	
2	2	F	Very low percent correct with above median points	
43	46	%	Average percent correct below 85%	
Students At R	Risk: 52 of 93 5	55.9%		

Number of Students	93
Total Quizzes	
Passed	166
Taken	210
Total Points	
Goal	-
Earned	139.2
% Read Independently	100%
% Fiction / Nonfiction	96% / 4%